

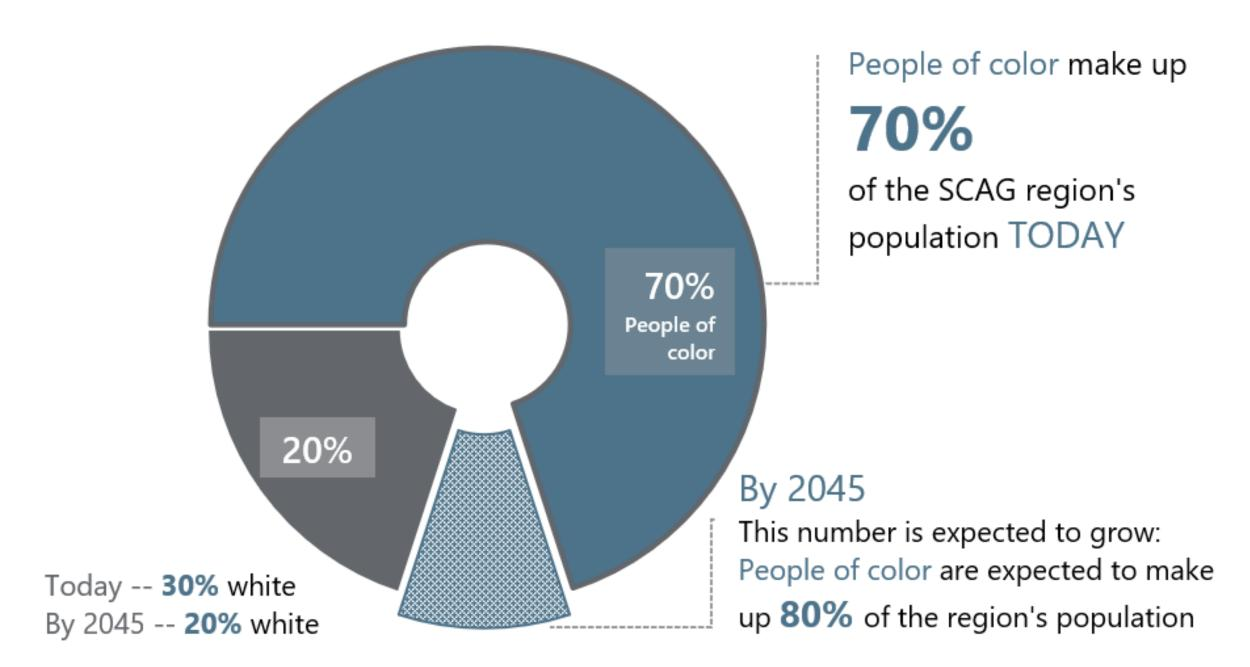




California Transportation Commission

March 22, 2023





Researching & Understanding Our Baseline

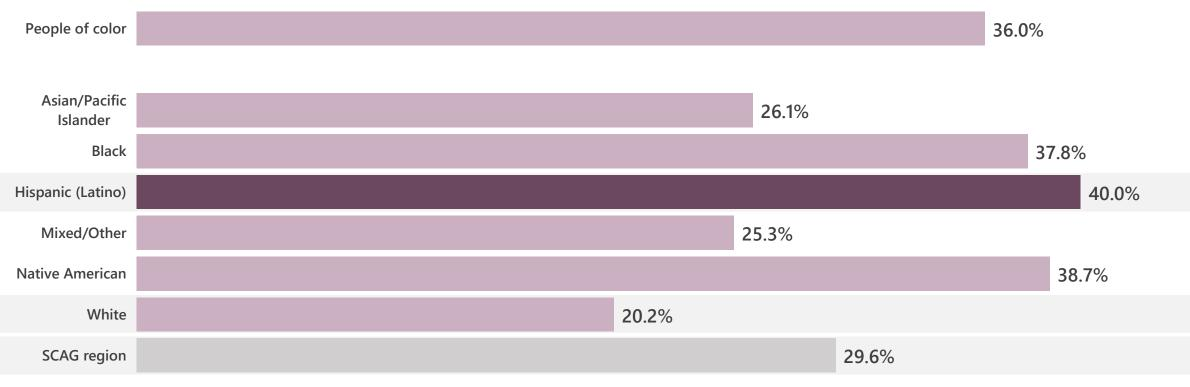
- Analysis of existing disparities and inequities
- Indicators across four main categories:
 - Economic Vitality
 - Healthy and Complete Communities
 - Mobility
 - Environment

Informs future planning work



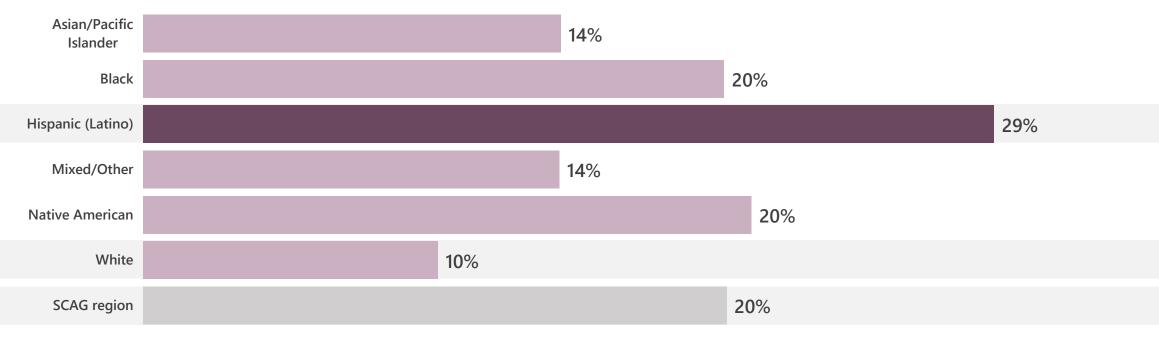
Poverty by Race

40% of Hispanic (Latino) households lived below 200 percent of the poverty line in 2020.



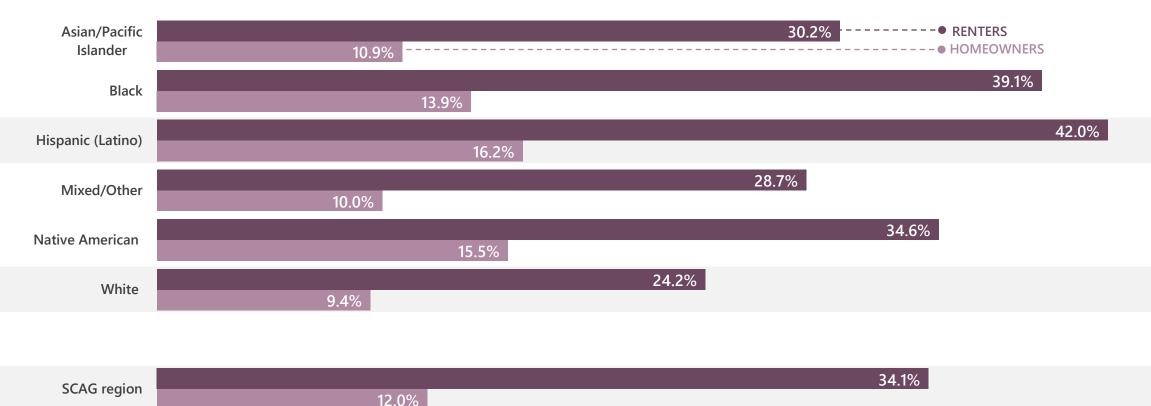
Working Poor by Race

Hispanic (Latino) full time workers were three times more likely to be living in poverty than White fulltime workers.



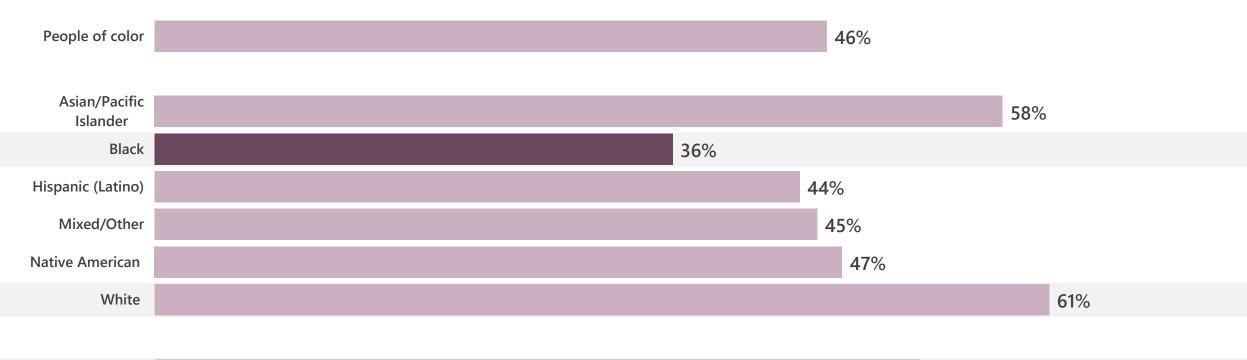
Housing Cost Burden by Race

Hispanic (Latino) households experienced the greatest housing burdens, regardless of whether they rent or own their homes, among those living below 200% of the Federal Poverty Line.



Homeownership by Race

61% of White households own their homes, nearly two times as many than that of Black households (36%).



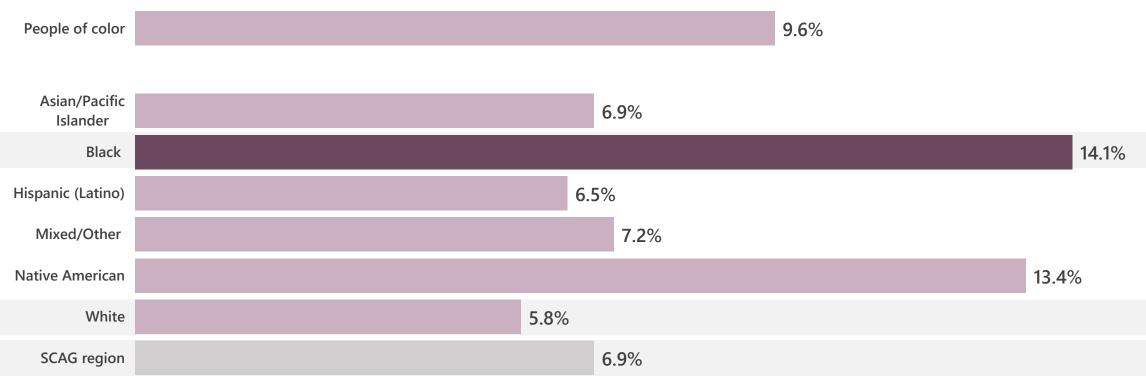
SCAG region

Source: U.S. Census Bureau; American Community Survey (ACS), Five-Year Public Use Microdata (PUMS), 2016-2020

52%

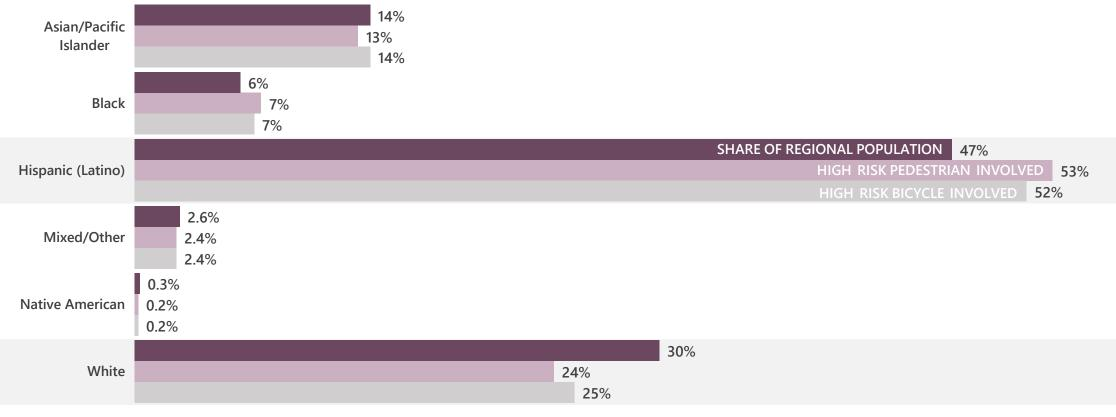
Households Without a Vehicle by Race

Black households are more than twice as likely not to own a vehicle in the SCAG region.



Pedestrian/Bicyclist Collisions by Race

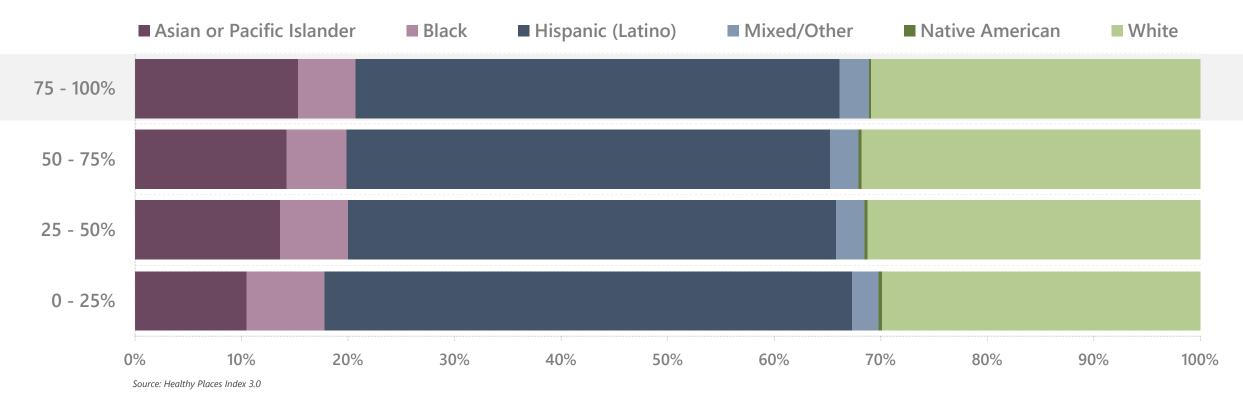
Hispanic (Latino) residents are the most likely to live in high-risk areas for pedestrian- or bike-involved collisions as compared to all other racial and ethnic groups.



Source: SCAG, TIMS, 2020

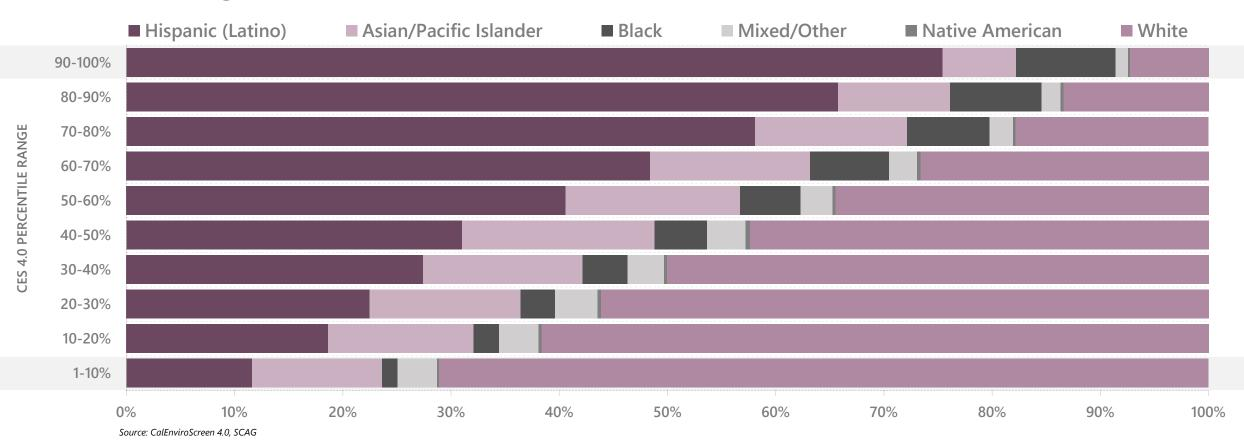
Access to Parks and Open Space by Race

Native American residents were the least likely to live within 0.5 miles of a park compared to other racial and ethnic groups.



CalEnviroScreen 4.0 Scores by Race

Across the region, Hispanic (Latino) residents made up the largest percentage of residents in census tracts with the highest CalEnviroScreen scores.



SOUTHERN CALIFORNIA ASSOCIATION OF GOVERNMENTS

- 66

The Southern California Association of Governments recognizes that for the region to become healthy, livable, sustainable, and economically resilient, it needs to dramatically improve outcomes for the low-income families and communities of color.

SCAG's Equity Policy Direction



SOUTHERN CALIFORNIA ASSOCIATION OF GOVERNMENTS

Foundation Strategies

Listen & Learn

Develop a shared understanding of our history of discrimination and structural barriers that perpetuate inequities today.

Engage & Co-Power

Create an environment where everyone is included, able to share, and equipped to discuss inequities.

Integrate & Institutionalize

Focus on systems change to improve racial equity.

Affirmatively Forwarding Fair Housing

Regional Housing Needs Allocation Plan







Economic Empowerment

- Inclusive Economic Recovery Strategy Implementation
- Mobility Innovations & Pricing
- Goods Movement Opportunity Assessment
- Digital Action Plan

Restorative Justice

- Highways to Boulevards
- Call for Projects:
 Civic Engagement, Equity & Environmental Justice

Connect SoCal 2024

All of this rolls up into policy areas and priority projects for the 2024 Connect SoCal Regional Transportation Plan, Sustainable Communities Strategy.

