Senate Bill 1121 Technical Workshop Meeting: Extended Fiscal Needs Survey and Revenue Impacts of Zero-emission Vehicles

February 16, 2024



Welcome


Frances Dea-Sanchez | Needs Assessment Program Manager

Agenda

- Welcome and Opening Remarks
- Logistics
- Technical Analysis Discussion
 - Extended Fiscal Needs Survey
 - Revenue Impact of Zero-emission Vehicles (ZEVs)
- Questions and Answers
- Wrap-up and Next Steps

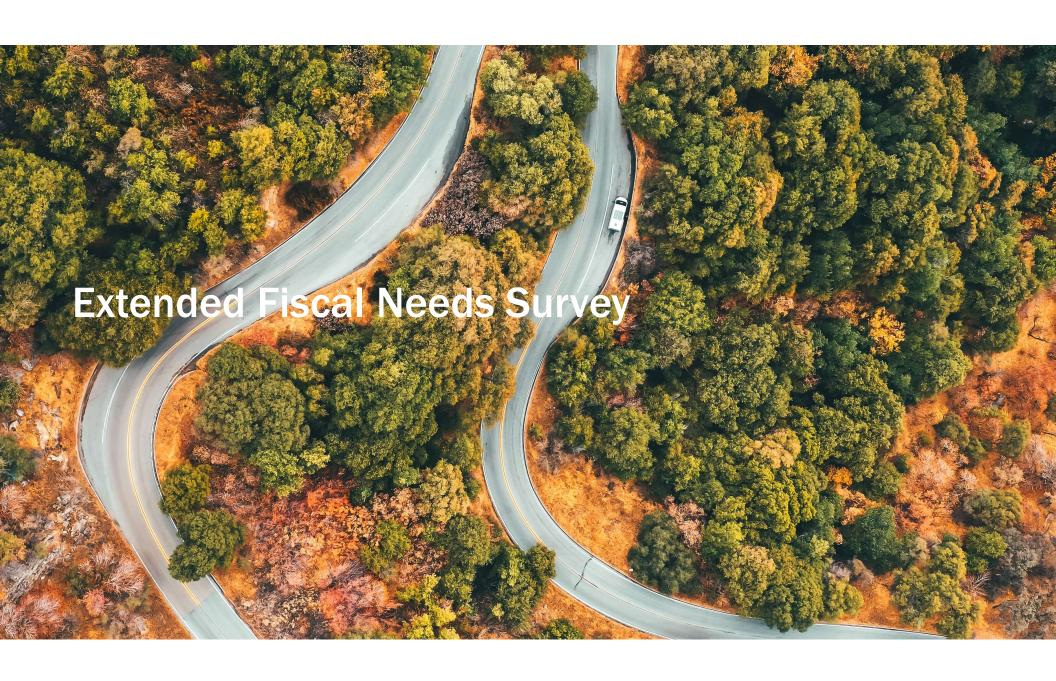
We're looking for your input





Webinar Logistics

Justin Hall | Meeting Support Team



Survey

 Sent to Metropolitan Planning Organizations, Regional Transportation Planning Agencies and other counties

- Requested information:
 - Status of regional transportation plan
 - 10-year multimodal transportation needs
 - 10-year revenue projections
 - AB 744 (part of separate study effort, included to reduce future email requests)
- Understanding the requested information is detailed and may not be readily available or may require significant effort to complete by some agencies





Survey - Needs Categories

- Active Transportation
- Local Streets and Roads
- State Highway
- Transportation System Management
- Transportation Demand Management
- Highway Safety
- Highway Pavements
- Local Roads Safety

- Local Roads Pavements
- Local Roads Complete Streets
- Transit Capital
- Transit Operations
- Transit Maintenance and Rehabilitation
- Passenger Rail (Expansion and efficiency)
- Passenger rail operations and maintenance
- Others



Survey - Revenue Categories

- Federal Grants
- Infrastructure Investment and Jobs Act (IIJA)
- Bipartisan Infrastructure Law (BIL)
- Other Federal
- State Transportation Improvement Program (STIP)
- State Highway Operations and Protection Program (SHOPP)

- Senate Bill 1 (State)
- Other State
- Local Sales Tax
- Other Local
- Transit-related Funding
- Tolls
- Other



Reponses Received

- Association of Monterey Bay Area Governments (AMBAG)
 - Monterey County
- Fresno Council of Governments
- Kern Council of Governments
- Lassen County
- Metropolitan Transportation Commission (MTC)
- Sacramento Area Council-Government (SACOG)

- San Diego Association of Governments (SANDAG)
- Santa Barbara County Association of Governments (SBCAG)
- Southern California Association of Governments (SCAG)
- Sierra County
- Stanislaus Council of Governments (StanCOG)
- Tehama County

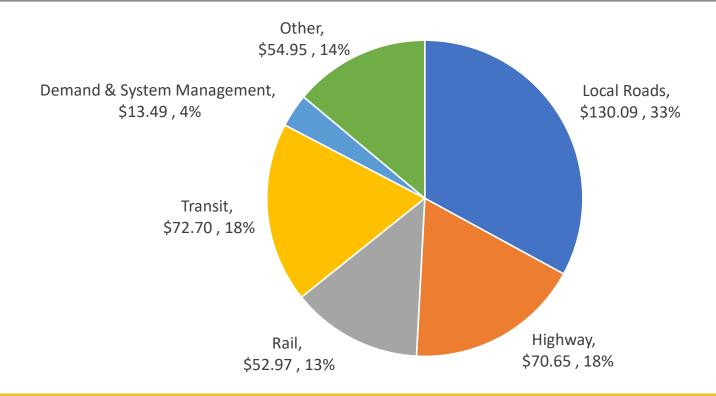


Preliminary Results - Needs



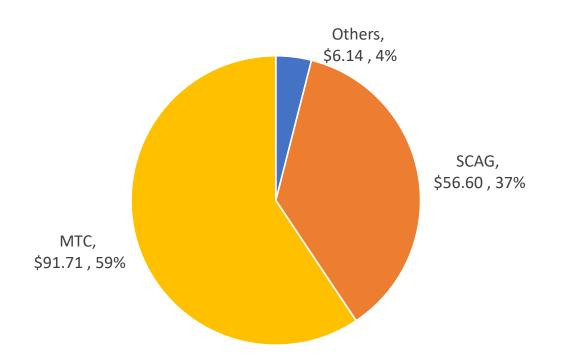


Preliminary Results – Needs by Facility (excludes Transit Operations)





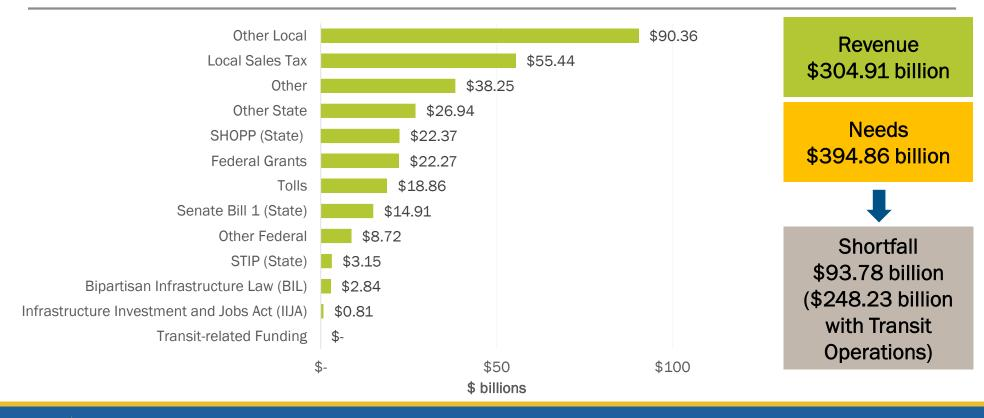
Preliminary Results - Transit Operations



Needs \$154.45 billion



Preliminary Results - Revenue

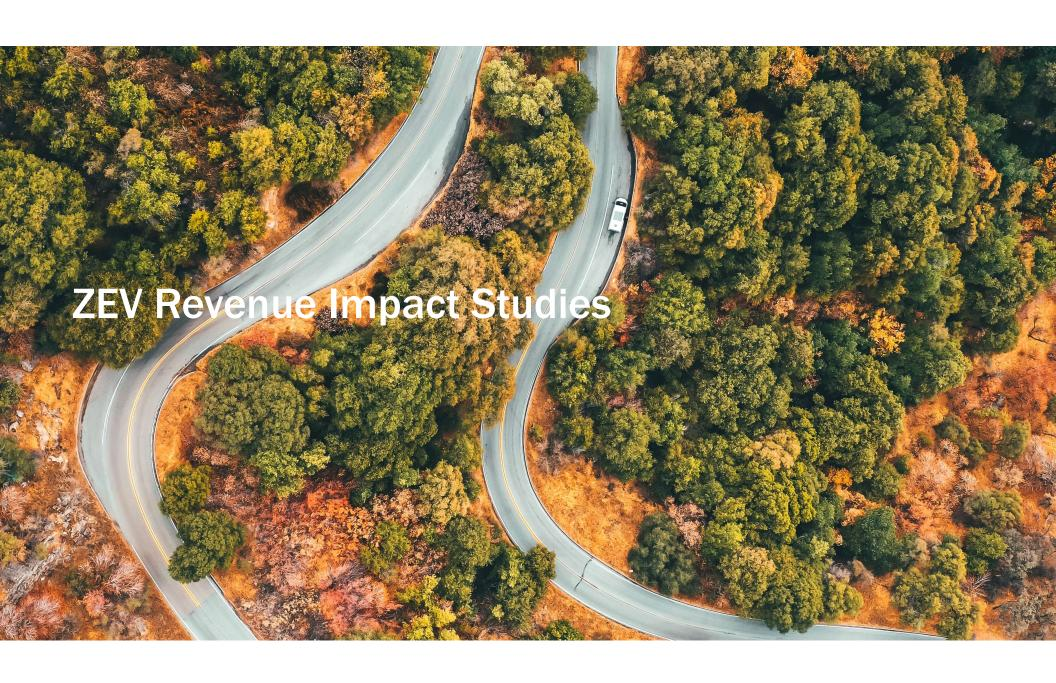




Next Steps

- Obtain and summarize results from other responding agencies (as received)
- Review and summarize existing documents:
 - 2021 California Transportation Plan 2050 (Caltrans)
 - 2022 Statewide Local Roads and Streets
 - 2023 State Highway Systems Management Plan (Caltrans)
 - 2023 Draft California State Rail Plan (Caltrans)
 - 2023 State Bicycle and Pedestrian Plan (Caltrans)
 - Others

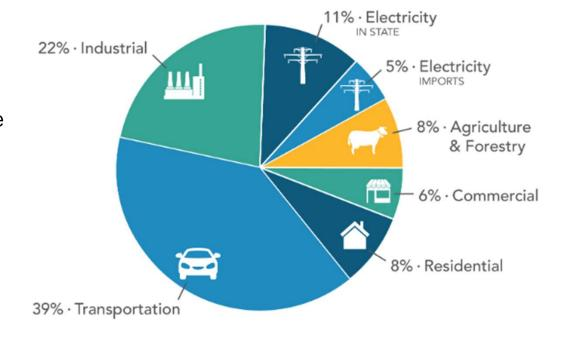




Transportation Produces the Most Greenhouse Gas (GHG) Emissions

In California (2021):

- 381.3 million metric tons of carbon dioxide equivalent (MMT CO₂e)
- Transportation ~ 39% of total MMT CO₂e
- Light-duty vehicles (passenger cars and trucks) ~ 29% of total MMT CO₂e



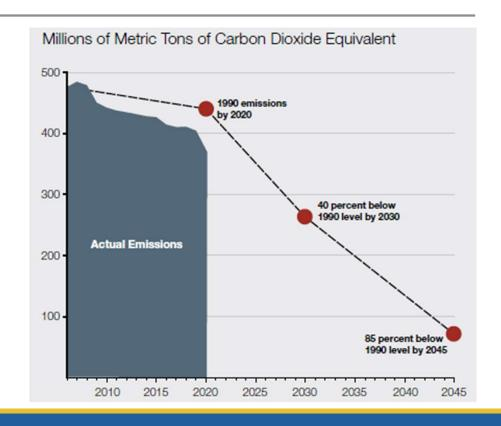
Source: https://ww2.arb.ca.gov/ghg-inventory-data



California Greenhouse Gas Reduction Goals

- AB 32 (Nunez, 2006) set first emission target to 1990 level by 2020
- SB 32 (Pavley, 2016) extended target to 40% below 2020 emissions level by 2030
- AB 1279 (Muratsuchi, 2022) extended target to 85% below 1990 level by 2045 and carbon neutrality by 2045

Source: LAO Report: Assessing California's Climate Policies – Implications for State Transportation Funding and Programs

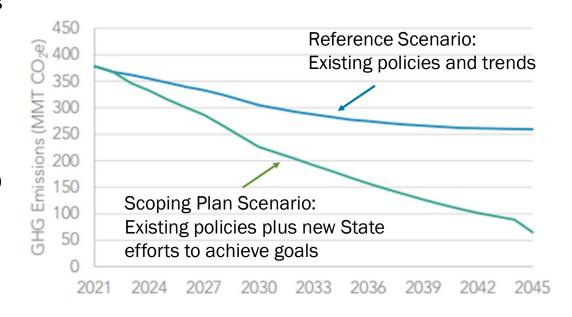




2022 (December) CARB Scoping Plan

Changes to achieve targets:

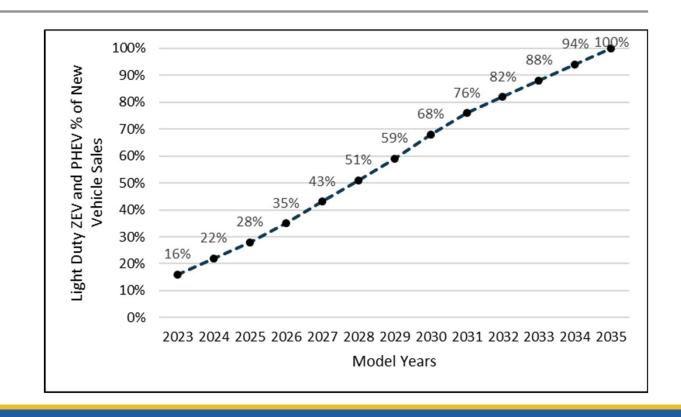
- 100% of new light-duty vehicle sales are ZEVs by 2035
- 100% of new med- and heavy-duty vehicle sales are ZEVs by 2040
- Light-duty vehicles miles traveled (VMT) decrease to 25% below 2019 level by 2030, and 30% below 2019 level by 2045





CARB Advanced Clean Cars II (adopted August 2022)

- Annual increase in passenger cars, trucks, and SUVs to be ZEVs:
 - □ 16% in 2023
 - □ 100% by 2035
- In 2023, annual sales
 of new vehicles were
 25% ZEVs more than 1
 year ahead of
 schedule





CARB Advanced Clean Fleets (adopted May 2023)

- Requires all new medium- and heavy-duty vehicle sales to be ZEV by 2036
- Requires drayage (seaports to railyards) trucks to be ZEVs by 2035
- Requires phase in and purchase standards for federal, state, and local agencies

High Priority/Federal Fleet Milestones						
Group	% ZEV	10%	25%	50%	75%	100%
1	Box trucks, buses w/2 axles, yard tractors, light- duty package delivery vehicles	2025	2028	2031	2033	2035+
2	Work trucks, day cab tractors, buses w/3 axles	2027	2030	2033	2036	2039+
3	Sleeper cab tractors and specialty vehicles	2030	2033	2036	2039	2042+



Revenue Estimate Studies

- California Department of Transportation (Caltrans)
- Statewide Local Roads and Streets Needs Report (NCE)
- Legislative Analysts Office (LAO)
- Senate Bill 1121 Revenue Scenario Projection
- Mineta Transportation Institute (MTI) anticipated February 2024



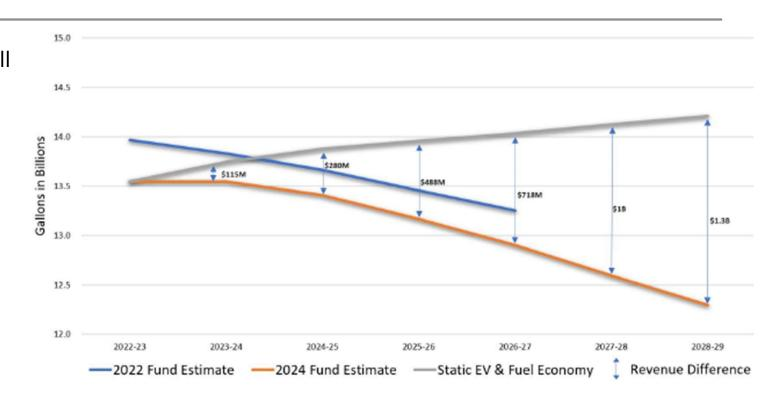
Caltrans

- 2024 State Transportation Improvement Program Fund Estimate
 - Adopted by the Commission August 2023
- Near-term analysis of gasoline consumption, 3 scenarios:
 - 2022 Fund Estimate
 - 2024 Fund Estimate
 - Static EV & Fuel Economy baseline
 - Assumes no change in fuel economy or zero-emission vehicle adoption after FY 2022-23
 - CARB's emission factor (EMFAC) 2021 database
 - VMT, fuel economy, fuel type, and vehicle type



Caltrans (continued...)

Revenue shortfall of \$1.3B (13%) below baseline scenario by FY 2028/29





NCE

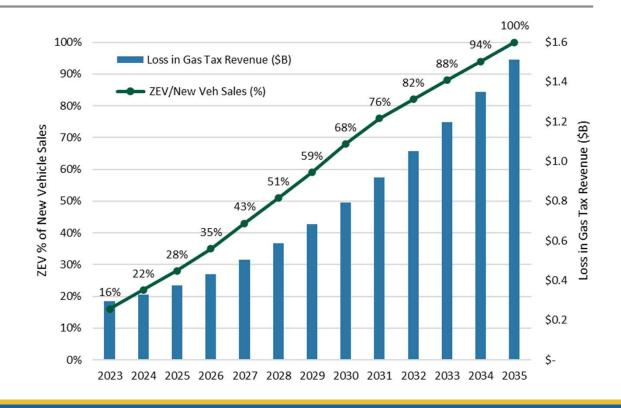
- Statewide Local Roads and Streets Needs Report
- Advanced Clean Cars II ZEV schedule
 - Light-duty vehicles only
- Typical conventional vehicle contributes \$281/year in gas tax
 - Gas tax rate (at time of study): \$0.539/gallon
 - Average VMT: 12,500
 - Average gas mileage rate: 24 mpg
- ZEVs
 - Road Improvement Fee (part of SB1): \$108/year





NCE (continued...)

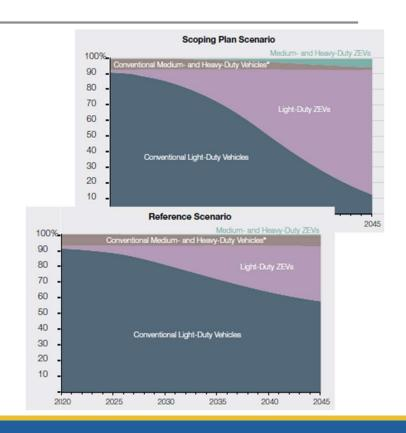
 Gas tax revenue for light-duty vehicles will decrease by \$1.5B by 2035





LAO (based on 2022 CARB Scoping Plan Scenarios)

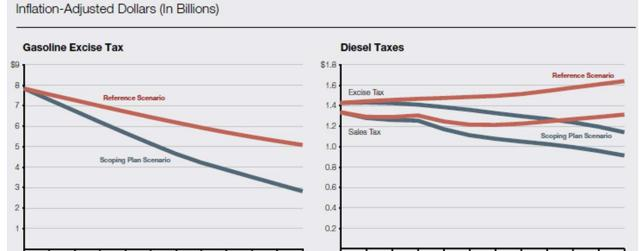
- Scoping plan scenario
 - Aggressive ZEV transition (85% ZEVs by 2045)
 - Light-duty VMT reduction(25% of 2019 by 2030/30% by 2045)
 - Fuel efficiency increases
- Reference scenario
 - Conservative ZEV transition (65% ZEVs by 2045)
 - Current policies and practices
 - Fuel efficiency increases



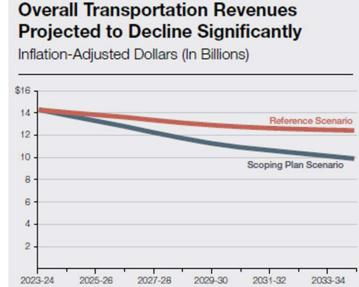


LAO (continued...)

Overall revenues will decrease by \$4.4B from current levels



Fuel Tax Revenues Decline as Fuel Efficiency and ZEV Adoption Increase





Senate Bill 1121 Revenue Scenario Projection (2023)

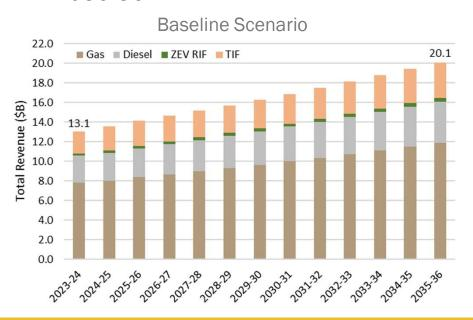
- Baseline (Status Quo) Scenario
 - Caltrans Budget FY 2021-22 to 2024-25
 - Gas excise tax, diesel excise and sales tax, road and transportation improvement fees
 - Annual revenue increase
 - 3% inflation rate + CARB vehicle increase (0.4 1.2%/year)
 - ZEVs annual fee is average of conventional vehicles
 - Fuel efficiency consistent
 - 25 mpg for light-duty vehicles
 - 20 mpg for medium and heavy-duty vehicles

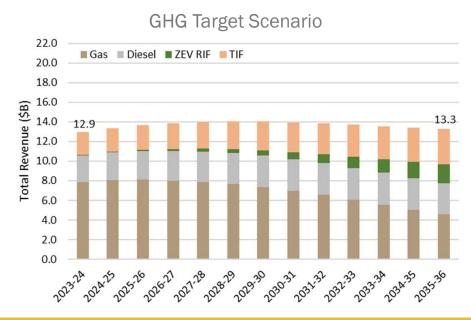
- Achieve GHG Target Scenario
 - ZEV adoption in accordance with Advanced Clean Cars II/Fleets
 - Fees
 - Diesel = \$0.969/gal
 - Gas = \$0.659/gal= road improvement fee = \$108/year
 - 3% inflation
 - Improved fuel efficiency



Senate Bill 1121 Revenue Projection (Continued)

 Overall target scenario revenues will be \$6.8B below the baseline scenario by FY 2035-36

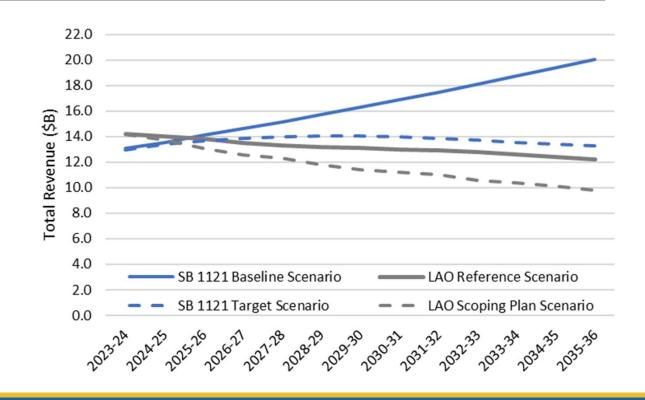






Discussion Questions

- What factors should be included in a baseline scenario?
- Should results be compared to a:
 - Baseline scenario?
 - Current revenue levels?
 - Maintenance needs?





Next Steps

- Complete assessment of Senate Bill 1121 Revenue Scenario Projection
- Review Mineta Transportation Institute report when available
- Compare results of methods



Tentative SB 1121 Complete Transportation Needs Assessment Report Timeline

Winter 2024

January 2024

• SB 1121 Interim Report submitted to California Legislature

February 2024 – Full Assessment Development Begins

- Senate Bill 1121 Technical Workshops (Virtual)
- Roll Up of Transportation Needs
- Revenue Projections

Ongoing Stakeholder Workgroup Meetings

Host Office Hour Meetings on Transportation Needs and Revenue Projections

Spring 2024

Policy Recommendations Workshops

- Virtual
- In-person

Updates at Commission Meetings

May

Ongoing Stakeholder Workgroup Meetings

Summer 2024

Begin development of Senate Bill 1121 Complete Needs Assessment

Updates at Commission Meetings

- June
- August

Ongoing Stakeholder Workgroup Meetings

 Additional more focused meetings on technical and policy topics as needed

Fall 2024

Release Draft Senate Bill 1121 Complete Needs Assessment

Public Workshop on Draft Senate Bill 1121 Complete Transportation Needs Assessment

Updates at Commission Meetings

- October Present Draft Senate Bill 1121 Complete Transportation Needs Assessment
- December Adopt Final Senate Bill 1121 Complete Transportation Needs Assessments
- Transmit to Legislature Jan 1, 2025



Contacts

Frances Dea-Sanchez
Associate Deputy Director | SB 1121 Program Manager
frances.dea-sanchez@catc.ca.gov

Laura Pennebaker
Deputy Director | Planning
laura.pennebaker@catc.ca.gov

Linda Pierce, PhD, PE NCE | Principal <u>Ipierce@ncenet.com</u> We're looking for your input

Sharlan Montgomery Dunn, PhD, PE NCE | Senior Engineer sharlan@ncenet.com



Thank You

