

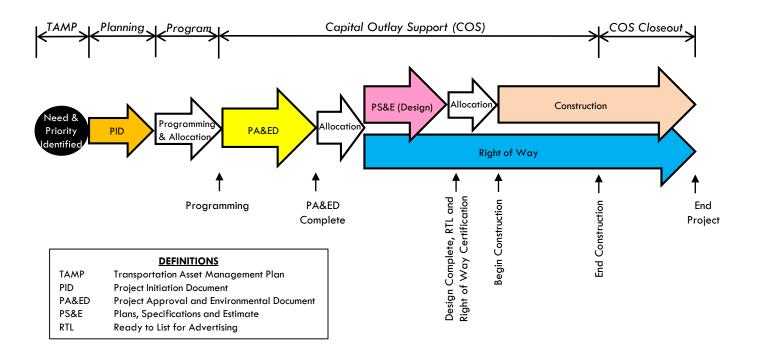
FY 18-19 1st Quarter Project Delivery Report

by Michael D. Keever

Division of Project Management

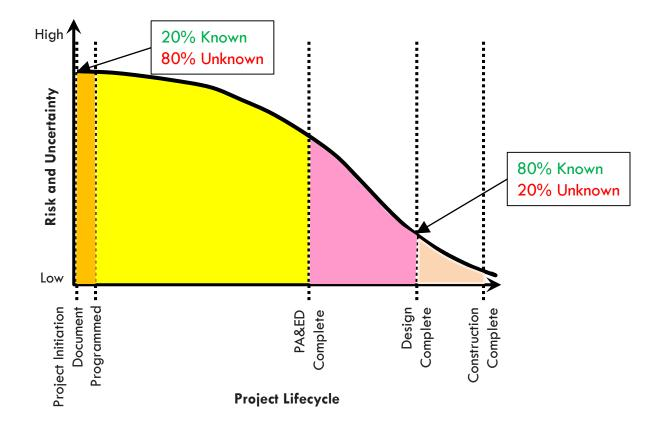
January 30 & 31, 2019

Phases of Project Development





Risk and Uncertainty During Project Phases



Modified version of Project Management Institute, A Guide to the Project Management Body of Knowledge, (PMBOK® Guide) - Fifth Edition, Project Management Institute Inc., 2013 Page 40 Figure 2-9



FY 18-19 1st Quarter Project Delivery Performance Measures

Measure	Annual Commitment	Completion	Completion (%)	Year-End Projection (%)	Annual Goal (%)	On Target
Draft Environmental Documents	94	12	13	98	80	✓
Project Approval, Environmental Documents	262	67	26	99	90	~
Allocated Right of Way Funds	\$170 M	\$28 M	16	100	100	~
Projects Certified by Right of Way	257	36	14	99	100	
Projects Designed and Ready for Construction	263	19	7	100	100	✓
Capital Value Ready for Allocation	\$2,566 M	\$441 M	17	98	100	
Projects Constructed	178	57	32	98	95	\checkmark



FY 18-19 1st Quarter Project Delivery Performance Measures

Project Costs at End of Construction¹

Measure	Expended	Budget	Savings	%	Annual Goal (%)	On Target
Costs for 5 Completed STIP Projects	\$35.6 M	\$32.5 M	-\$3.1M	110%	< 100%	
Costs for 81 Completed SHOPP Projects	\$587.9 M	\$658.9 M	\$71 M	89%	< 100%	\checkmark

¹ Construction costs are calculated 6 months after the end of construction



FY 18-19 1st Quarter Project Watch List

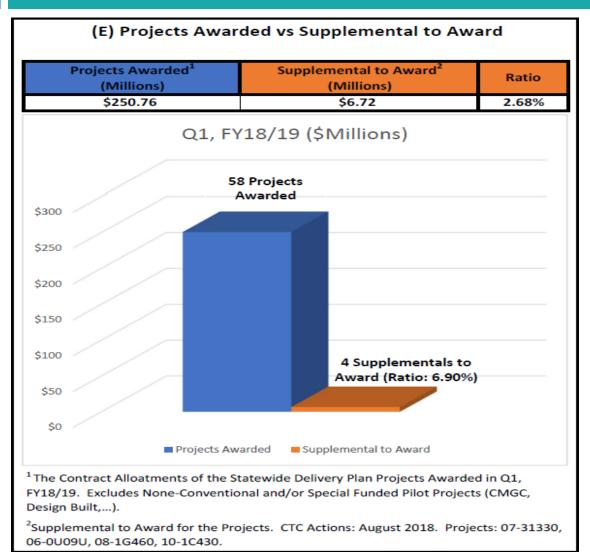
Construction Capital Budget Risks Managed by Caltrans

Status	Projects ¹	Total Budget (Millions)	Total Risk (Millions)
Seeking Allocation	16	\$111	\$79
Advertising	12	\$101	\$18
Construction	16	\$1,000	\$80
Closeout	0	\$O	\$O
Total	44	\$1,212	\$177

¹793 Projects under construction with construction budget of \$8.5 billion



Appendix E Supplementals to Award





Appendix F Supplementals to Complete Construction

(F) Construction Contracts Completed vs Supplemental to **Complete Construction Construction Contracts** Supplemental to Complete Completed¹ Construction² Ratio (Millions) (Millions) \$623.60 \$4.32 0.69% Q1, FY18/19 (\$Millions) 86 Projects Completed Construction \$700 \$600 \$500 \$400 \$300 1 Supplemental To Complete Construction \$200 (Ratio: 1.16%) \$100 **\$**0 Construction Contracts Completed Supplemental to Complete Construction ¹ Appendix A and B, SHOPP and STIP projects. The Actual Total Cost of Completed Construction Contracts, Q1, 18/19 FY. Construction costs are calculated 6 months after the end of construction. ² Supplemental to Complete Construction Contract for the Projects. CTC Action Item: June 2016;



Project 02-3E410.

THANK YOU

