2019 State
Highway
System
Management
Plan (SHSMP)



Director's Office of Asset Management



## What is the SHSMP?

The SHSMP is Caltrans' plan, integrating the maintenance, rehabilitation, and operation of the State Highway System (SHS).

#### • State Requirements:

Streets and Highway Code 164.6 (AB515) requires the publication of the SHSMP every two years.

#### Federal Requirements:

It implements key federal asset management requirements and is the basis for the SHS portion of the Transportation Asset Management Plan (TAMP).

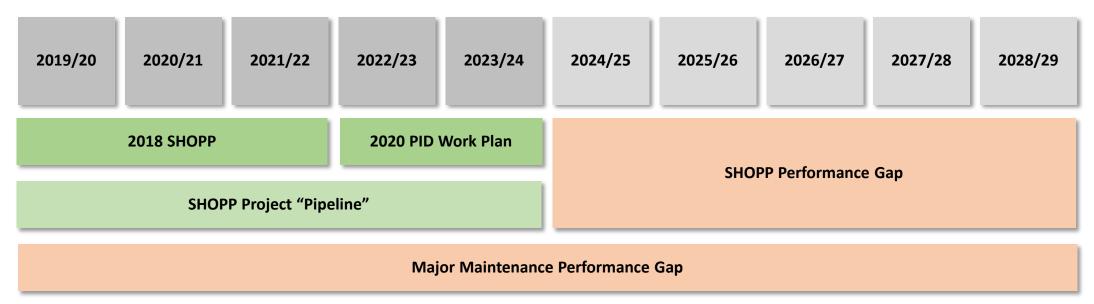
#### Departmental Requirements:

It aligns the Highway Maintenance (HM) program and the State Highway Operation and Protection Program (SHOPP) with the Caltrans Strategic Management Plan.



# The 2019 SHSMP Spans 10 Years

- Fiscal years 2019/20 through 2028/29.
- First 5-yrs represents the SHOPP project pipeline.
- Last 5-yrs constitutes the SHOPP performance gap.
- The major maintenance performance gap spans all 10-yrs.





## Needs Assessment Approach

#### STEP 1 – Asset Inventory

• Establish an asset inventory or deficiency level.

#### **STEP 2 – Baseline and Projected Condition**

• Establish the baseline and projected future condition of each objective.

#### **STEP 3 – Target Condition**

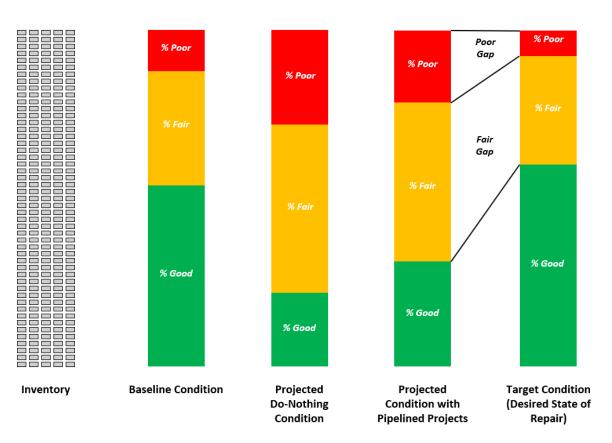
• Establish targets to achieve desired state of repair.

#### **STEP 4 – Performance Gaps**

 Perform a gap analysis between the projected and the performance targets.

#### **STEP 5 – Cost to Close Performance Gaps**

• Estimate the cost to close the performance gaps.





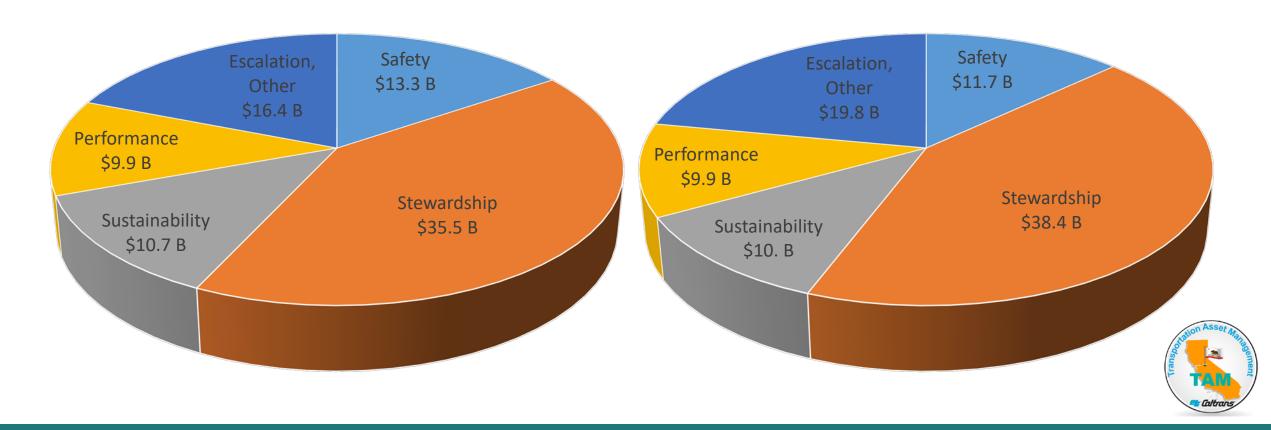
## DRAFT SHOPP Needs Assessment

2017 SHOPP Needs Assessment

DRAFT 2019 SHOPP Needs Assessment

Total: \$86 B

Total: \$90 B



# Construction Costs Impact Needs Assessment

 Cost escalation accounts for 75% of the needs growth from 2017 to 2019



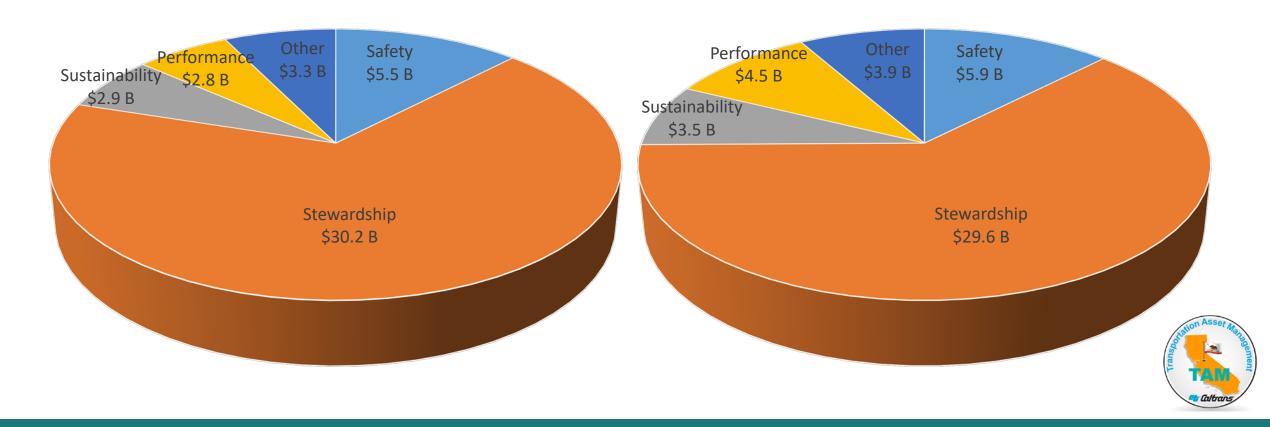
## DRAFT SHOPP Investment Plan

2017 SHOPP Investment Plan

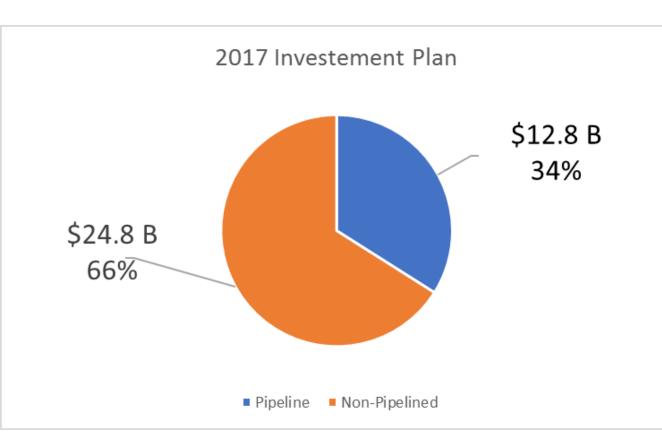
Total: \$44.6 B

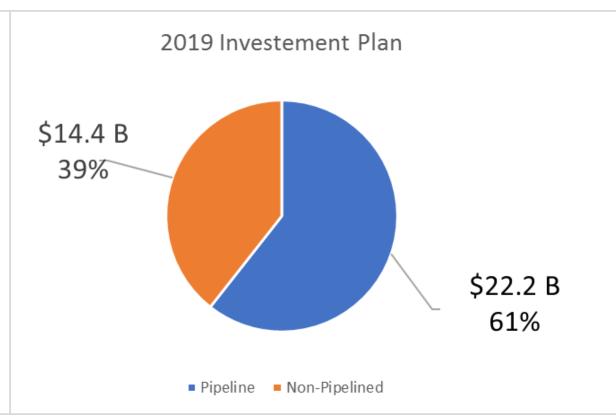
DRAFT 2019 SHOPP Investment Plan

Total: \$47.4 B



# Projects are Progressing







# Progress Toward Goals

Asset Class	SB1 Target	Status
Pavement	98% Good or Fair condition	On Track
Bridges	Fix 500 Bridges	On Track
Culverts	90% Good or Fair condition	On Track
TMS Elements	90% Good condition	On Track

SB1 Goals

# Asset Management Plan Goals

Asset Class	TAMP Good Targets	TAMP Fair Targets	TAMP Poor Targets
Pavement Class 1	60% Good	39% Fair condition	1% Poor condition
Pavement Class 2	55% Good	43% Fair condition	2% Poor condition
Pavement Class 3	45% Good	53% Fair condition	2% Poor condition
Bridges	83.5% Good	15% Fair area	1.5% Poor area
Culverts	80% Good	10% fair	10% Poor
TMS Elements	90% Good	NA	10% Poor

## SHSMP Timeline

